

ACADEMIC WORLD SCHOOL, BEMETARA (C.G.)

SUMMER VACATION ASSIGNMENT

Session 2022-2023

GRADE: II

NAME: SECTION: TEACHER'S SIGN:

Instructions:

- 1. Do not copy & paste from the Internet.
- 2. Students will be asked questions verbally.
- 3. Submission: Upon arrival to School after Summer vacations
- 4. Marks will be deducted if not submitted by the due date.
- 5. To work on assignments daily
- 6. Watch TV shows with English Subtitles
- 7. Students should do the tasks at fixed timings(Morning & Evening)

LEARN, CREATE AND CELEBRATE!

English

TASK 1:

Reading skill:

Activity Read books and make summer time a memorable and an enjoyable one. So go ahead and pick up any two books from the list given below.

- **❖** Treasure Planet
- ❖ A Wrinkle In time By Madeleine Leangle
- ❖ If you decide to go to the moon
- Planet Kindergarten
- Star Stuff By Stephanie Roth Scission
- Cosmic Monsters In case you do not find the mentioned books, kindly download through e-books or else you can pick some other book related to the theme. (You can choose books of your choice as well)

Write the following information in given space below (Decorate it with the help of colour):

lour):
*	Title of the book –
*	Names of the main characters of the story
*	Draw and color two pictures related to the story.

TASK 2:

Writing skill:

Children will have to make their own dictionary.

They will write down three new words, which they have not heard before, for every letter of the alphabet for example, words like Angel, Bucket, Church, Dolphin etc

Instructions for creating dictionary Things you'll need:

- Scrapbook or homemade booklet
- Pencil colors, crayons, markers etc.
- Scissors
- Glue
- 1. Take a scrap book to make your dictionary. Try to get paper that will hold up to drawing, pictures and pasting.
- 2. Decide whether you want to draw or paste pictures.
- 3. Choose words that are commonly used and that will be easy to draw or find pictures to represent.
- 4. Begin drawing or cutting out pictures that correspond to the words you have chosen. One page can be used for one letter and it corresponding words and their pictures.
- 5. Students can also find and cut out pictures from magazines.
- 6. Do not forget to write the meaning of the words chosen so that it can benefit the other students too in building their vocabulary.
- Make your cover page interesting. Enjoy the fun!

TASK 3:

Recognition Skill:

Learn any one poem on any one of the following topic and prepare it for English Recitation and record.



And send it to the respective mail id: (roypriyaramesh@academicworld.co.in – for Grade 2A, nishita.janethill@academicworld.co.in - for Grade 2B pushpa.shau@academicworld.co.in - for Grade 2C) i) Caterpillar (Course Book Page No. – 13) ii) Bedtime (Course Book Page No. – 77) The Kite (Course Book Page No. – 117) iii) **TASK 4**: **Thinking skill:** Imagine that you get a chance to spend a day on Planet Mars, the red planet with your friends. What will be your preparation and how do you plan to celebrate this wonderful day. Jot down ten lines about it and make it more interesting by using pictures on a A-3 size sheet.

MY JOURNEY TO MARS				
	······································			

* Contact me for help: roypriyaramesh@academicworld.co.in

_	•	-	•
Н	lın	d	Ī

Recognition skill:

कौन क्या कर रहा है।

तैरा खेल चढ़ पका पढ़

1

माँ खाना रही है।

2

मीरा किताब (





बच्चे नाव रहे हैं.



लड़िकयाँ () रही हैं.



दिनेश पेड़ पर रहा है।

Identify skill

एक और अनेक

बच्चों आओ 'ए' की मात्रा लगाकर एक चीज़ से अनेक चीज़ें बनाते हैं।



Task 3 Writing skill:

'आ' मात्रा अनुच्छेद चित्रों के नाम लिखकर अनुच्छेद पूरा करो। (अध्यापिका / अभिभावक पढ़कर मदद करें।)
एक 🔐 था। घर की 🧥
पर 🍠 के पेड़ की छाया
थी। राम छाया में बैठकर 🐚
पढ़ता था। एक बार एक 🍠 """"
राम के ऊपर गिरा। राम के 🤊 """"
खराब हो गए। राम 🌬 📉 पर
जाकर नहाया। फिर 🌉
छा गए। पानी बरसा। राम ने बारिश में
एक 🚃 रख दिया। टब
भर गया।
Distriction of the same of the

घर, छत, आम , किताब , आम, बाल, नल, बादल , टब

Speaking skill:

चित्र की सहायता से सही संज्ञा शब्द चुनिए : तोता जादूगर आम चिड़िया घर 1. गरम-गरम चाय पी। 📑 ने जादू दिखाया। 3. पिताजी 4. मेरा **(** बैठा है। छत पर दाना खा रही है।

Task 5 कौन है ज्यादा ताकतवर सूरज या हवा ? सचित्र वर्णन करिए ।

सूरज	हवा

Task 6	<u>)</u>

माँ	के	बारे	पाँच	वाक्य	लिखिए	_					
1)							 	 	 	 	
2)						•••••	 	 	 	 	


		······································
4)	 	

नीचे दी गई कहानी को बोल - बोलकर पढ़िए -



एक समय की बात है, एक गांव में ढेर सारे मुर्गे रहते थे। गांव के बच्चे ने किसी एक मुर्गे को तंग कर दिया था। मुर्गा परेशान हो गया, उसने सोचा अगले दिन सुबह मैं आवाज नहीं करूंगा। सब सोते रहेंगे तब मेरी अहमियत सबको समझ में आएगी, और मुझे तंग नहीं करेंगे। मुर्गा अगली सुबह कुछ नहीं बोला। सभी लोग समय पर उठ कर अपने-अपने काम में लग गए इस पर मुर्गे को समझ में आ गया कि किसी के बिना कोई काम नहीं रुकता। सबका काम चलता रहता है।

नैतिक शिक्षा – घमंड नहीं करना चाहिए। आपकी अहमियत लोगो को बिना बताये पता चलता है।



Mathematics

Task 1

Writing Skills

Q.1 Let's visit our favourite Mall. Each group will visit a particular outlet assigned to them, where they will observe shapes and note down the price of the items selected or purchased. Make a 2-D eco-friendly model. Take care not to use plastics or thermocol. Professional help should not be taken. Projects then submitted by each group will be judged on originality and creativity.

<u>Task 2</u> <u>Identification skills</u>

Q.2 Identify the even and odd numbers and color it with blue and yellowrespectivel



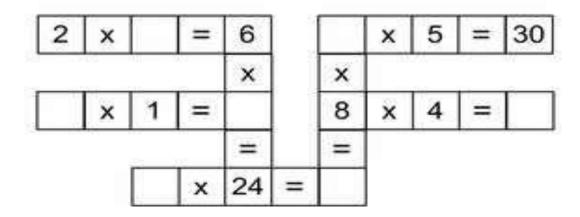
TASK 3 Brainstorming

Q.3 Solve the crossword puzzle based on multiplication and addition.

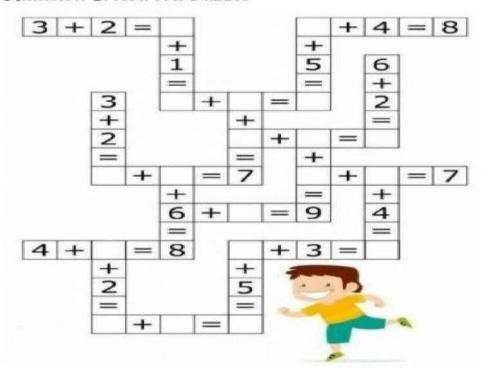
MATH Crossword Puzzle



Fill in the blanks of each crossword puzzle to make the multiplication equations true.



Addition Crossword Puzzle





Q.4. Complete exercise no. 7 to 20 of your mental mathematics book.

Task 5

Q.5 Put bindis to show the given number on abacus:









Instructions:-

STEP 1 Draw abacus.

STEP 2 Stick Bindis on the abacus according to the given number.

Task 6

Q6 Solve the Worksheet given:

Q.1-Write the number and number names of the following	:
--	---

9	tens and 3 ones:	
-	_	

Q.2 Expand the following:

123:	839:
744:	200:

* Contact me for help: shreya.yadav@academicworld.co.in

-	•	
L.	•	
ľ	v	

Task 1:

Road Signs

Stop Slow No Right Turn Children Crossing

Give Way No U-Turn One Way

Drag the words from the box

















\$. .				

<u>Task 2</u>:

1. Cross(X) out the unsafe actions given in the pictures.

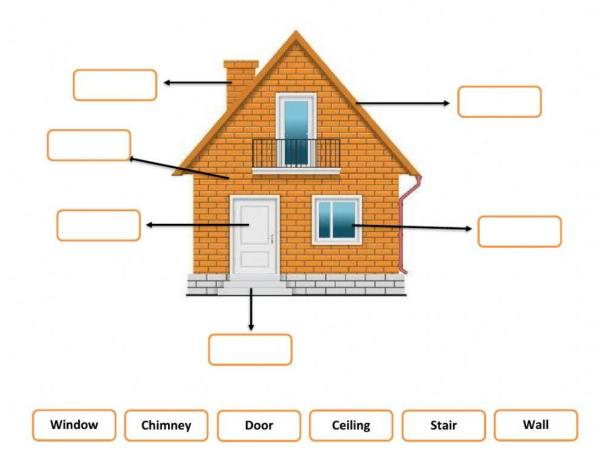


2. Say Yes or No for the following things you can touch:



Task 3:

1. Drag the Word and put them in the correct boxes



Task 4

Draw/paste pictures of different growing stages of human body in a scrap book.

Task 5

Make any model of means of transport using waste materials available in your home.

Task 6

Make a chart on any five safety rules on road.

Task 7

Keep water and food on your roof for birds during your vacation period.

Task 8

Paste newspaper cuttings of any five incidents during summer season.

Note: All the above draw/paste work is to be done in a separate well decorated file.

***** Contact me for help: seema.sharma@academicworld.co.in

Computer

 \mathbf{Q}_{1}

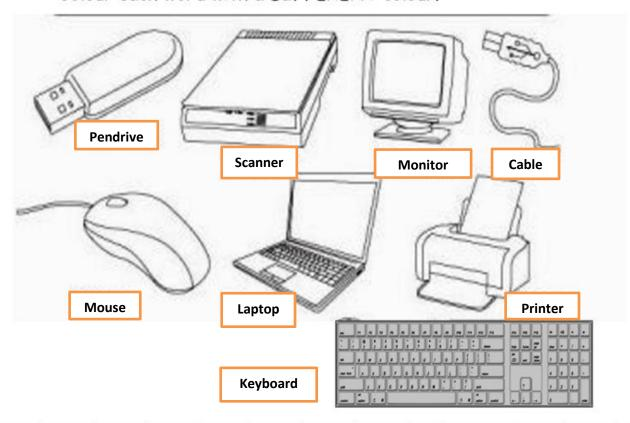
Answer	the following questions: (Identification)
1.	Write the names of any two machines that
	need electricity to work:
a) _	b)
2.	Write the names of any two machines that
	need fuel to work:
a)	b)
3.Wr	ite the names of any two machines that need
	human power to work;
a)	b)
.5	
4.	The is used for typing
7	words which can be seen on the monitor.
	[Keyboard / Mouse]
5.7	The keys have alphabet
	A -Z

[Numeric / Alphabet]

Q2. Do as directed: (Recognition)

Find the NAMES of these terms related to the computer system.

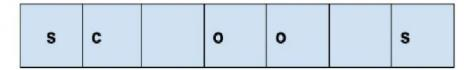
Colour each word with a DIFFERENT colour.




L	Т	M	0	Ν	I	Т	0	R	В	٧	Q	K
У	F	0	Н	J	R	С	Α	В	L	Е	M	Е
5	D	U	Р	Е	N	D	R	I	V	Е	G	У
0	M	5	С	Α	N	Ν	Е	R	Т	I	Н	В
F	I	Е	٧	U	L	У	W	R	Н	Α	С	0
X	Н	В	R	5	С	I	L	K	٧	Z	X	Α
D	J	L	Α	Р	Т	0	Р	Т	Ε	U	F	R
F	I	W	Т	У	×	M	K	U	G	S	Е	D

Q3. Do as directed:

- B. Guess the places where computers are used.
- 1. Teachers use computer in



2. Officers use computers in



3. Doctors use computers in



4. Bankers use computers in



5. Shopkeepers use computers in



* Contact me for help: nishita.janethill@academicworld.co.in

Here are few tasks for your ward to be completed during the vacation. Do remember to complete the given tasks after reading them carefully. You need to bring the research work to school on the first day of school without fail.

Happy Holidays!

Some Tips to make this holiday special:

- Have a family dinner every day of the holidays.
- Play board games with your parents and siblings.
- Be independent and learn to do some works on your own.

 Spend some quality time with an elderly person in the family. Connect with all your cousins and friends virtually. 				